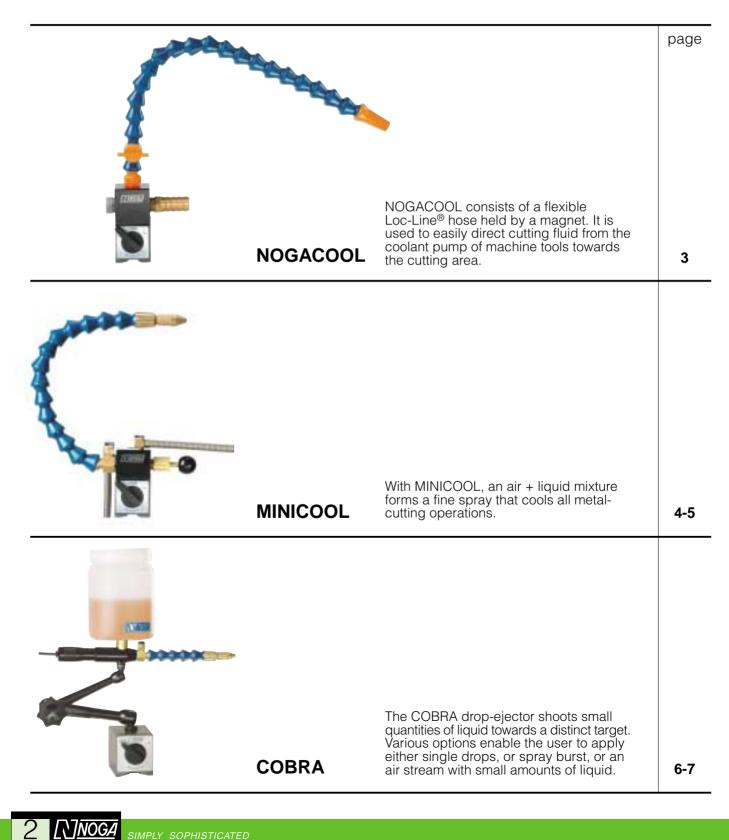
cooling system

INTRODUCTION NOGA cooling systems were designed to answer various needs for cooling during machining, turning, drilling tapping etc. They are made in three different designs:



NOGACOOL

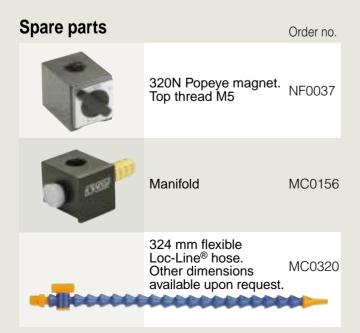


NOGACOOL

NOGACOOL consists of a manifold & Loc-Line® flexible hose with a nozzle on top and a valve at the bottom, assembled on the powerful on/off Popeye magnet. The plug attached can be replaced by a second Loc-Line[®] hose.

NOGACOOL is supplied with a set of three nozzles: NOGACOOL is supplied with a set of three ho 1/16", 1/8", 1/4". Working conditions are as follows: Pressure: 2-3.4 Bar (30-50 Psi) Flow rate: 940 l/hour (250 gal/hour) Max. working Temp. 170°C. Also available with magnet and manifold only (order no. MC0161)

(order no. MC0161).







MC0073

3

Wide plastic nozzle, 16 holes ø 1.5 mm

cooling system



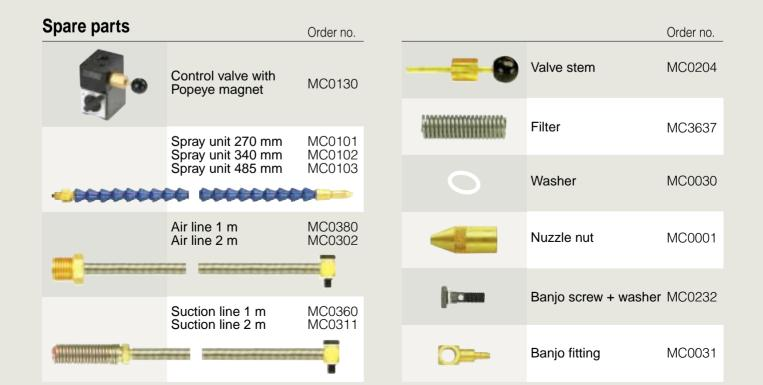
MINICOOL

NOGA MINICOOL is using the VENTURI principle to spray an air + liquid mixture. It consists of the following basic elements:

A control valve, spray unit, air line, syphon line and a powerful on/off Popeye magnet, which has a "V" form base, making it possible to mount on non-flat surfaces. The MINICOOL enables the user to easily control both the air flow rate and liquid rate.

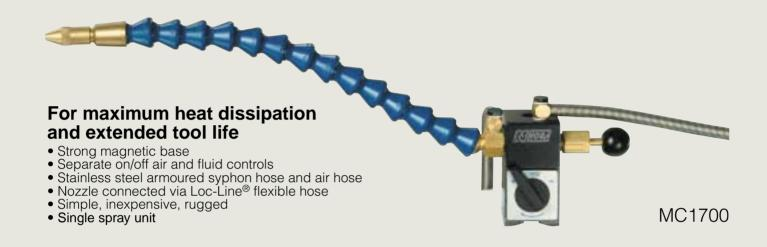
Stainless steel armoured syphon hose and air hose are made in standard lengths: 1m, 2m, 3m (special lengths available upon request).


The spray unit comes in three standard lengths: 264, 334, 479 mm (special lengths available upon request).



4

MINICOOL





MINICOOL order no.:

		One spray unit of length (mm)			Two spray units of length (mm)		
Air hose	Syphon hose	264	334	479	264	334	479
1 m	1 m	MC1700	MC1800	MC2000	MC3000	MC3100	MC3200
1 m	2 m	MC1710	MC1810	MC2010	MC3010	MC3110	MC3210
2 m	1 m	MC1720	MC1820	MC2020	MC3020	MC3120	MC3220
2 m	2 m	MC1730	MC1830	MC2030	MC3030	MC3130	MC3230

5

cooling svstem



COBRA

The COBRA drop ejector is designed to accurately shoot small quantities of liquid to distinct targets. An air actuated piston shoots the drops through a flexible hose onto the traget.

The drop shots can be automatically timed or manually determined by the user, the amount of liquid in each shot can also be adjusted by a tuning screw at the back of the COBRA all according to the user's needs. The COBRA is operated by clean air, pressure 3-9 bar. Most liquids and solvents up to 250 cst viscosity can be applied.

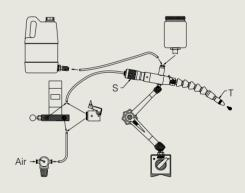
OPERATING INSTRUCTIONS

The fluid can supplied either by fitting the bowl (CB0146) directly onto the unit, or by using the large container (CB0147) and connecting it to the unit by 4 mm hose. Set up the pneumatic circuit as shown in one of the drawings (a) or (b) or (c). All connections are to be made with 4 mm hose.

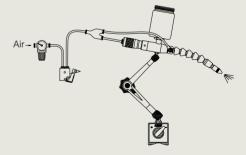
Open drop size control nut "S" to maximum drop size. Start pulsing the unit by pressing the actuating valve many times, or operate the automatic pulse generator, until drops emerge.

Adjust the drop size to your needs. If you have set up the circuit according to drawing (b) or (c), adjust the air flow with the nozzle nut "T".

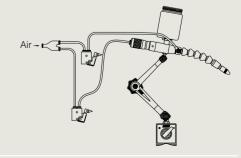
a. Setup for single drops using mechanical valve or automatic pulse generator



b. Setup for finely dispersed droplets



c. Setup to supply drops and air jet independently



COBRA spare parts

CODICA S	Order no.	
() 30.0000	Banjo screw + washer	MC0232
	Banjo fitting	MC0031
-	Nozzle nut	MC0001
	Washer	MC0030

6

COBRA

Setup options and accessories

